A crocheted woven Christmas heart basket from red and white cotton yarn

A classical crocheted woven Christmas heart basket. The two parts of the heart are crocheted with a No. 3.5 crochet hook. The two parts are then woven together in the same way that you weave a traditional woven Christmas heart basket. The crocheted handle is sewn on at the end. The crocheted woven Christmas heart basket is approx. 15.5 cm high and approx. 10.5 cm wide.

The red side

- 1: Crochet 32 cs
- 2: Begin in the 2nd stitch from the hook. Crochet 30 dc, 3 dc in the last stitch, turn over and continue along the opposite side of the chain stitch row,30 dc, 3 dc in the last stitch (66)
- 3: 30 dc, 2 dc in the next 3 stitches, 30 dc, 2 dc in the next 3 stitches (72)
- 4: 29 cs, skip 29 stitches,*1 dc, 2 dc in the next stitch*. Repeat from *-* twice, 1 dc, 29 cs, skip 29 stitches *1 dc, 2 dc in the next stitch*. Repeat from *-* twice, 1 dc (78)
- 5: 29 dc in the chain stitch row, *2 dc, 2 dc in the next stitch*. Repeat from*-* twice, 1 dc, 29 dc in the chain stitch row, *2 dc, 2 dc in the next stitch*. Repeat from *-* twice, 1 dc (84)
- 6: 29 dc, *3 dc, 2 dc in the next stitch*. Repeat from *-* twice, 30 dc, *3 dc, 2 dc in the next stitch*. Repeat from *-* twice, 1 dc **(90)**
- 7: 29 dc, *4 dc, 2 dc in the next stitch*. Repeat from *-* twice, 30 dc, *4 dc, 2 dc in the next stitch*. Repeat from *-* twice, 1 sl st (96)

Cut and secure the ends.

The white side Crochet an identical side from white crochet yarn.

Handle

- 1: Crochet 41 cs
- 2: Begin in the 2nd stitch from the hook. 38 dc, 3 dc in the last stitch, turn over and continue along the opposite side of the chain stitch row, 38 dc, sl st **(82)**

Cut and secure the ends.


Assembly

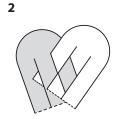
Weave the heart and sew on the handle inside the heart.

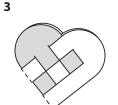





A photo of the red side









Abbreviations and symbols explanation:

cs = chain stitch dc = double crochet sl st = slip stitch * = Repeat from * to *





